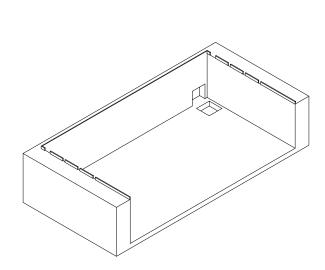
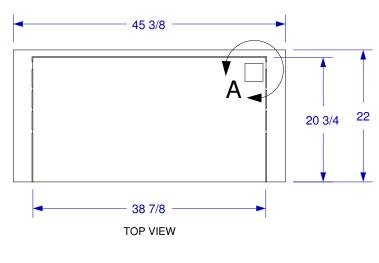


<u>38" GRILL INSULATION</u> <u>JACKET SPEC SHEE</u>T <u>SKU #47018_S</u>

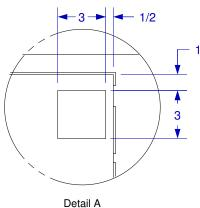


ISOMETRIC VIEW









Detail A SCALE 2" = 1' 0"

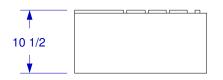
NOTES:

1. CUTOUT DIMENSIONS: 45 3/8" W X 22" D X 10" H

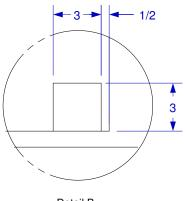
2. 9" CUTOUT DIMENSION HEIGHT IS FROM THE TOP OF THE TILE TO THE BOTTOM OF THE CUTOUT BUILDING MATERIALS MAY VARY IN THICKNESS; ADJUST CUTOUT DIMENSION ACCORDINGLY.

3. SCALE: 3/4" = 1'-0"

4. REVISION: 02/2016



RIGHT SIDE VIEW



Detail B SCALE 2" = 1' 0"